

LT971

Guinevere® Self-Rimming Lavatory

FEATURES

- 28-1/8" x 19-5/8"
- Front overflow
- Vitreous china
- ADA compliant
- Complete with installation template

MODELS

- LT971 Lavatory with single hole faucet center
- LT971.4 Lavatory with 4" faucet centers
- LT971.8 Lavatory with 8" faucet centers

COLORS/FINISHES

#01 Cotton
#03 Bone
#11 Colonial White
#12 Sedona Beige
#51 Ebony

CODES/STANDARDS

- Meets and exceeds ASME A112.19.2/CSA B45.1
- Certifications: IAPMO(cUPC), State of Massachusetts , City of Los Angeles, and others
- ADA compliant
- Code compliance: UPC, IPC, NSPC, NPC Canada, and others



PRODUCT SPECIFICATION

The self-rimming lavatory shall be made of vitreous china. Lavatory shall be 28-1/8" in length and 19-5/8" in width. Product shall be with overflow and lavatory shall include mounting assembly and be ADA compliant. Lavatory shall be TOTO Model LT971_____.

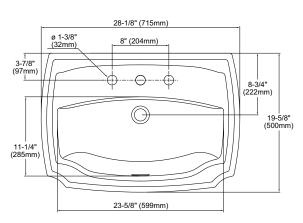


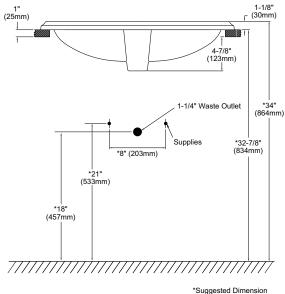
Guinevere® Self-Rimming Lavatory

SPECIFICATIONS

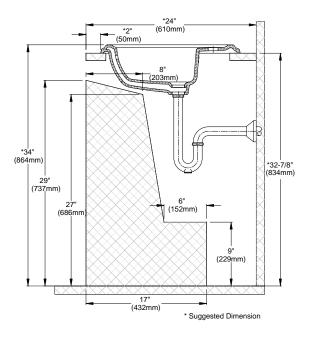
INSTALLATION NOTES

- Waste 1-1/4" O.D.
- Size 28-1/8"W x 19-5/8"D
- Basin 23-5/8"W x 11-1/4"D
- Warranty One Year Limited Warranty
- Material Vitreous china
- Shipping Weight 34.5 lbs.
- Shipping Dimensions 29"W x 21-1/4"D x 9"H





ADA Compliance Check



These dimensions and specifications are subject to change without notice