
Soirée® 5 Hole Deck Bath Trim with Lever Handle Diverter

FEATURES

- Solid brass construction
- Metal pop-up waste assembly
- For use with the TB6FR 5 hole deck bath with lever handle diverter valve



COLORS/FINISHES

• #CP Polished Chrome

CODES/STANDARDS

- Meets or exceeds ASME A112.18.1/CSA B125.1
- Certifications: IAPMO(cUPC), State of Massachusetts, City of Los Angeles, and others
- Code Compliance: UPC, IPC, NSPC, NPC Canada, and others
- ADA compliant





PRODUCT SPECIFICATION

Two-handle deck-mounted tub filler with thermostatic control shall feature solid brass construction and handshower. Fitting requires valve, sold separately. Fitting shall be TOTO Model TB960S1____.

Soirée® 5 Hole Deck Bath Trim with Lever Handle Diverter

SPECIFICATIONS

Lifetime Limited Warranty Warranty

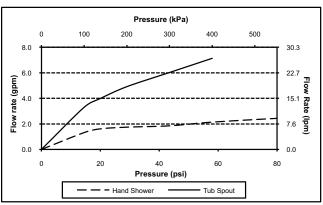
(Residential Use)

One Year (Commercial Use)

Material **Brass** Shipping Weight 13.2 lbs.

Shipping Dimensions 20-3/4"L x 9-3/4"W x

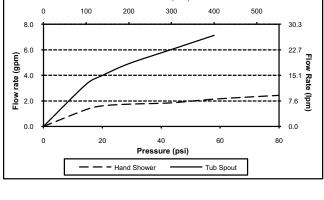
3-3/4"H

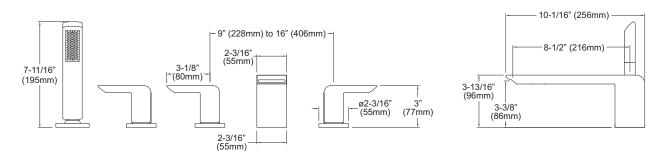


INSTALLATION NOTES

VALVE REQUIRED:

Soirée® 5 hole deck bath with lever handle diverter valve, TB6FR sold separately.





IMPORTANT NOTE: This valve/trim can only be installed in a built-up deck. It cannot be installed on pre-finished deck or on tub rim.

These dimensions and specifications are subject to change without notice