SPEAKMAN® SE-7000

Heat Traced Combination Shower with Eye/Face Wash System

FEATURES:

- Wrapped with heat trace cable, insulation, easy access shell to protect to -50°F
- · Activated by Powder coated high visibility yellow, aluminum triangular pull rod
- 8 in. Diameter yellow plastic showerhead
- Freeze Valve activates automatically below 40°F
- 1 in. NPTF chrome plated brass stay-open ball valve
- 1 in. IPS galvanized steel pipe
- 1 in. NPT male, bottom supply inlet
- 20 gpm @ 30 psi
- Universal Emergency Sign Included

EYE/FACE WASH FEATURES:

- (2) yellow plastic spray outlets with automatic flow control and flip-top dust caps
- ½ in. NPT, 3-way chrome plated brass ball valve
- 4.5 gpm @ 30 psi
- Stainless steel push handle activation

ELECTRIC:

- Self-regulating heating cable with braided metal shield
- Preset, hermetically sealed single pole contact switch. Temperature range 60° to 70° F thermostat
- Closed cell rubber foam insulation
- NEMA 4X water tight and dust tight, suitable for indoor or outdoor locations junction box
- 120 vac, 60 cycle, single phase
- Electrical Classification Class 1 Division 2 GRP. B, C, D
- Ground Fault Protection: Installation will require minimum 30 mA GFPD

COMPLIANCE:

• Certified to ANSI/ISEA Z358.1, Factory Mutual Approved

OPTIONS:

Add suffix to model #

Integral:

- Drench hose option • Immersion well thermometer
- Scald protection valve
- 1 in. union

Field Installed Accessories:

- · Pilot light
- Pilot light for Class 1 Division 2 areas
- Area light for Class 1 Division 2 areas clear globe

WARRANTY:

• 3 year limited







☐ -DH

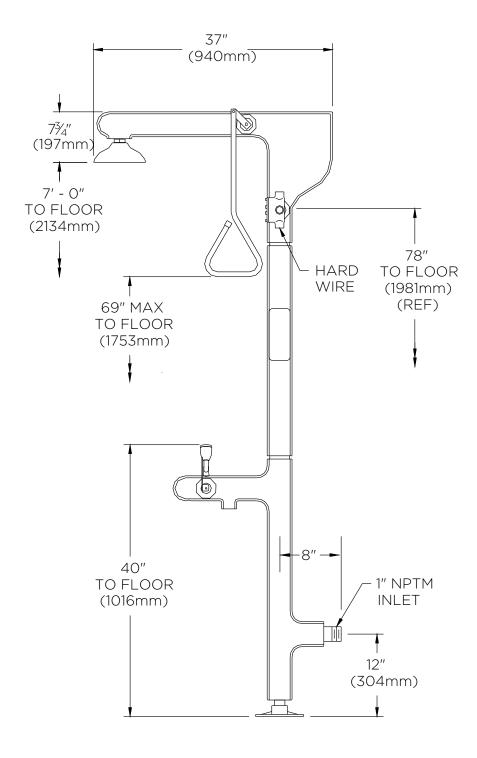
☐ -IT ☐-SPV

□ -UN1

-PL ☐ -PL-C1D2

☐ -VPL-C1D2

F: 800-977-2747 W: WWW.SPEAKMAN.COM



R: MARCH 2017

SPEAKMAN® SE-7000-220V50C

Heat Traced Combination Shower with Eye/Face Wash System

FEATURES:

- Wrapped with heat trace cable, insulation, easy access shell to protect to -50°F
- Activated by Powder coated high visibility yellow, aluminum triangular pull rod
- 8 in. Diameter yellow plastic showerhead
- Freeze Valve activates automatically below 40°F
- 1 in. NPTF chrome plated brass stay-open ball valve
- 1 in. IPS galvanized steel pipe
- 1 in. NPT male, bottom supply inlet
- 20 gpm @ 30 psi
- Universal Emergency Sign Included

EYE/FACE WASH FEATURES:

- (2) yellow plastic spray outlets with automatic flow control and flip-top dust caps
- ½ in. NPT, 3-way chrome plated brass ball valve
- 4.5 gpm @ 30 psi
- Stainless steel push handle activation

ELECTRIC:

- Self-regulating heating cable with braided metal shield
- Preset, hermetically sealed single pole contact switch. Temperature range 60° to 70° F thermostat
- Closed cell rubber foam insulation
- NEMA 4X water tight and dust tight, suitable for indoor or outdoor locations junction box
- 220 vac, 50 cycle, single phase
- Electrical Classification Class 1 Division 2 GRP. B, C, D
- Ground Fault Protection: Installation will require minimum 30 mA GEPD

COMPLIANCE:

Certified to ANSI/ISEA Z358.1, Factory Mutual Approved

OPTIONS:

Add suffix to model #

Integral:

- Drench hose option
- Immersion well thermometer
- Scald protection valve
- 1 in. union

WARRANTY:

• 3 year limited





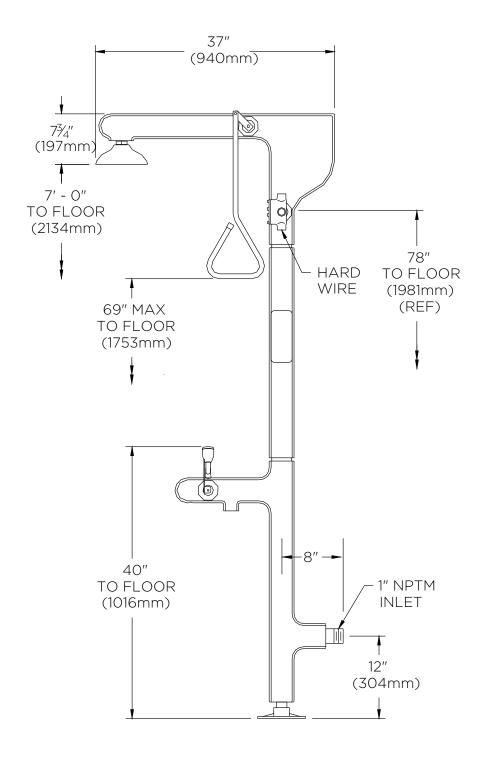


☐ -DH

☐ -IT

☐-SPV

□ -UN1



SPEAKMAN® SE-7000-PL

Heat Traced Combination Shower with Eye/Face Wash System

FEATURES:

- Wrapped with heat trace cable, insulation, easy access shell to protect to -50°F
- Activated by Powder coated high visibility yellow, aluminum triangular pull rod
- 8 in. Diameter yellow plastic showerhead
- Freeze Valve activates automatically below 40°F
- 1 in. NPTF chrome plated brass stay-open ball valve
- 1 in. IPS galvanized steel pipe
- 1 in. NPT male, bottom supply inlet
- Pilot light for non-hazardous areas (PL add-on kit)
- 20 gpm @ 30 psi
- Universal Emergency Sign Included

EYE/FACE WASH FEATURES:

- (2) yellow plastic spray outlets with automatic flow control and flip-top dust caps
- ½ in. NPT, 3-way chrome plated brass ball valve
- 4.5 gpm @ 30 psi
- Stainless steel push handle activation

ELECTRIC:

- Self-regulating heating cable with braided metal shield
- Preset, hermetically sealed single pole contact switch. Temperature range 60° to 70° F thermostat
- Closed cell rubber foam insulation
- NEMA 4X water tight and dust tight, suitable for indoor or outdoor locations junction box
- 120 vac, 60 cycle, single phase
- Electrical Classification Class 1 Division 2 GRP. B, C, D
- Ground Fault Protection: Installation will require minimum 30 mA GFPD

COMPLIANCE:

Certified to ANSI/ISEA Z358.1, Factory Mutual Approved

OPTIONS:

Add suffix to model #

Integral:

- Drench hose option
- Immersion well thermometer
- Scald protection valve
- 1 in. union

Field Installed Accessories:

- Area light for Class 1 Division 2 areas clear globe
- · Pilot light
- Pilot light for Class 1 Division 2 areas

WARRANTY:

• 3 year limited







☐ -DH

□ -IT

□ -SPV□ -UN1

-PL

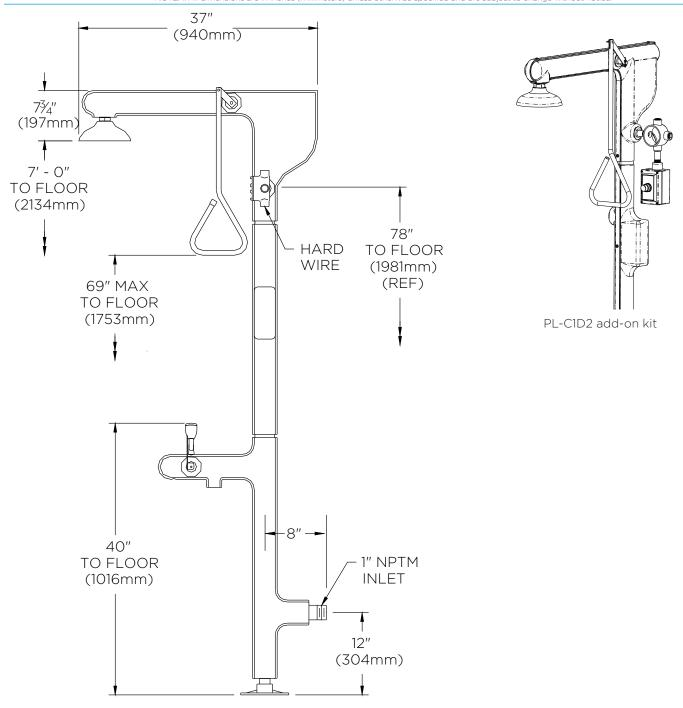
☐ -VPL-C1D2

☐ -PI -C1D2

F: 800-977-2747 W: WWW.SPEAKMAN.COM

SPEAKMAN®

DIMENSIO NS: NOTE: 1. All dimensions are in inches (millimeters) unless otherwise specified and are subject to change without notice.



SPEAKMAN® SE-7000-PL-C1D2

Heat Traced Combination Shower with Eye/Face Wash System

FEATURES:

- Wrapped with heat trace cable, insulation, easy access shell to protect to -50°F
- Activated by Powder coated high visibility yellow, aluminum triangular pull rod
- 8 in. Diameter yellow plastic showerhead
- Freeze Valve activates automatically below 40°F
- 1 in. NPTF chrome plated brass stay-open ball valve
- 1 in. IPS galvanized steel pipe
- 1 in. NPT male, bottom supply inlet
- Pilot light for class 1 division 2 areas (PL-C1D2 add-on kit)
- 20 gpm @ 30 psi
- Universal emergency sign included

EYE/FACE WASH FEATURES:

- (2) yellow plastic spray outlets with automatic flow control and flip-top dust caps
- ½ in. NPT, 3-way chrome plated brass ball valve
- 4.5 gpm @ 30 psi
- Stainless steel push handle activation

ELECTRIC:

- Self-regulating heating cable with braided metal shield
- Preset, hermetically sealed single pole contact switch. Temperature range
 60° to 70° F thermostat
- Closed cell rubber foam insulation
- NEMA 4X water tight and dust tight, suitable for indoor or outdoor locations junction box
- 120 vac, 60 cycle, single phase
- Electrical Classification Class 1 Division 2 GRP. B, C, D
- Ground Fault Protection: Installation will require minimum 30 mA GFPD

COMPLIANCE:

• Certified to ANSI/ISEA Z358.1, Factory Mutual Approved

OPTIONS:

Add suffix to model #

Integral:

- Drench hose option
- Immersion well thermometer
- Scald protection valve
- 1 in. union 🔲 -UN1

Field Installed Accessories:

- Pilot light
- Pilot light for Class 1 Division 2 areas
- Area light for Class 1 Division 2 areas clear globe

WARRANTY:

• 3 year limited







☐ -DH

☐ -IT

☐ -SPV

-PL

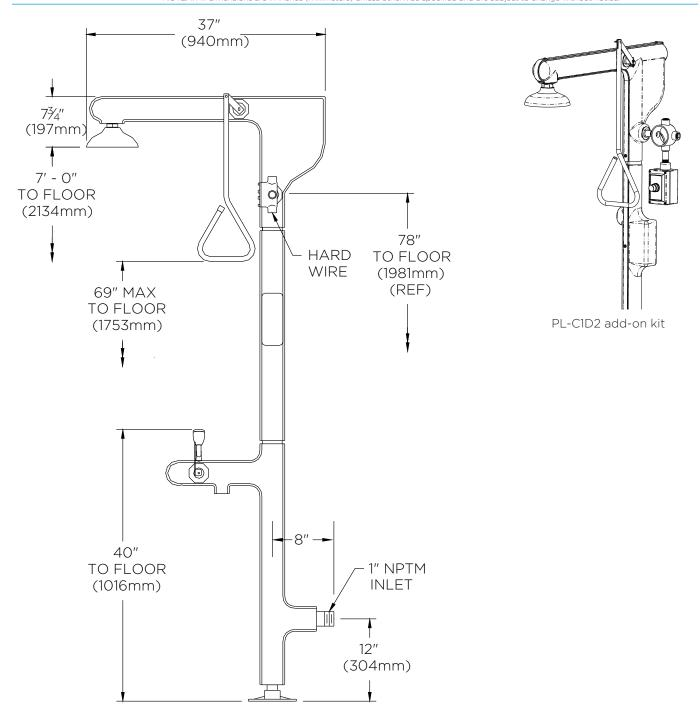
☐ -PL-C1D2

☐ -VPL-C1D2

F: 800-977-2747 W: WWW.SPEAKMAN.COM

SPEAKMAN®

DIMENSIONS: NOTE: 1. All dimensions are in inches (millimeters) unless otherwise specified and are subject to change without notice.



SPEAKMAN® SE-7001

Heat Traced Combination Shower with Eye/Face Wash System

FEATURES:

- Wrapped with heat trace cable, insulation, easy access shell to protect to -50°F
- Activated by Powder coated high visibility yellow, aluminum triangular pull rod
- 8 in. Diameter yellow plastic showerhead
- Freeze Valve activates automatically below 40°F
- 1 in. NPTF chrome plated brass stay-open ball valve
- 1 in. IPS galvanized steel pipe
- 1 in. NPT male, top supply inlet
- 20 gpm @ 30 psi
- Universal emergency sign included

EYE/FACE WASH FEATURES:

- (2) yellow plastic spray outlets with automatic flow control and flip-top dust caps
- ½ in. NPT, 3-way chrome plated brass ball valve
- 4.5 gpm @ 30 psi
- Stainless steel push handle activation

ELECTRIC:

- Self-regulating heating cable with braided metal shield
- Preset, hermetically sealed single pole contact switch. Temperature range 60° to 70° F thermostat
- Closed cell rubber foam insulation
- NEMA 4X water tight and dust tight, suitable for indoor or outdoor locations junction box
- 120 vac, 60 cycle, single phase
- Electrical Classification Class 1 Division 2 GRP. B, C, D
- Ground Fault Protection: Installation will require minimum 30 mA GFPD

COMPLIANCE:

• Certified to ANSI/ISEA Z358.1

OPTIONS:

Add suffix to model #

Integral:

Drench hose option
 Immersion well thermometer
 Scald protection valve
 1 in, union
 □ -DH
 IT
 SPV
 1 in, union
 □ -UN1

Field Installed Accessories:

Area light for Class 1 Division 2 areas - clear globe
Pilot light for Class 1 Division 2 areas
□ -VPL-C1D2
Area light for Class 1 Division 2 areas - clear globe
□ -VPL-C1D2
□ -VPL-C1D2

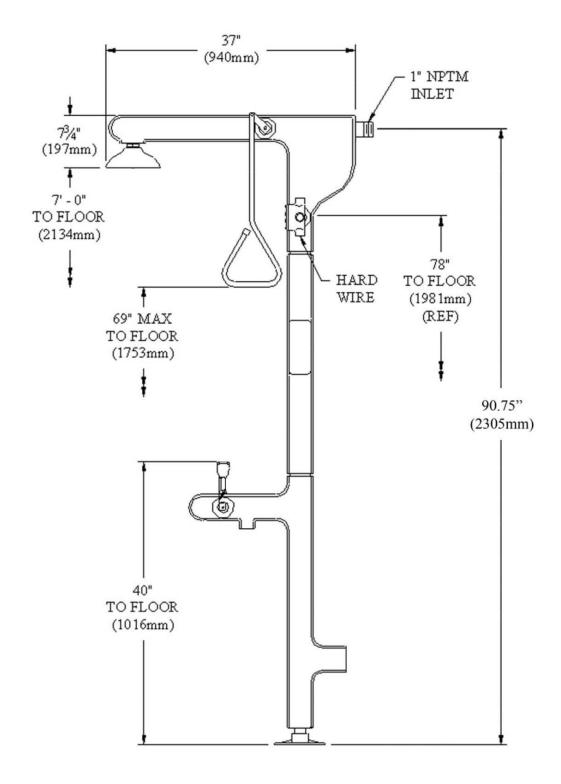
WARRANTY:

• 3 year limited





F: 800-977-2747 **W:** WWW.SPEAKMAN.COM



R: MARCH 2017

SPEAKMAN® SE-7001-220V50C

Heat Traced Combination Shower with Eye/Face Wash System

FEATURES:

- Wrapped with heat trace cable, insulation, easy access shell to protect to -50°F
- Activated by Powder coated high visibility yellow, aluminum triangular pull rod
- 8 in. Diameter yellow plastic showerhead
- Freeze Valve activates automatically below 40°F
- 1 in. NPTF chrome plated brass stay-open ball valve
- 1 in. IPS galvanized steel pipe
- 1 in. NPT male, top supply inlet
- 20 gpm @ 30 psi
- Universal Emergency Sign Included

EYE/FACE WASH FEATURES:

- (2) yellow plastic spray outlets with automatic flow control and flip-top dust caps
- ½ in. NPT, 3-way chrome plated brass ball valve
- 4.5 gpm @ 30 psi
- Stainless steel push handle activation

ELECTRIC:

- Self-regulating heating cable with braided metal shield
- Preset, hermetically sealed single pole contact switch. Temperature range 60° to 70° F thermostat
- Closed cell rubber foam insulation
- NEMA 4X water tight and dust tight, suitable for indoor or outdoor locations junction box
- 220 vac, 50 cycle, single phase
- Electrical Classification Class 1 Division 2 GRP. B, C, D
- Ground Fault Protection: Installation will require minimum 30 mA GFPD

COMPLIANCE:

• Certified to ANSI/ISEA Z358.1, Factory Mutual Approved

OPTIONS:

Add suffix to model #

Integral:

- Drench hose option
- Immersion well thermometer
- Scald protection valve
- 1 in. union

WARRANTY:

• 3 year limited








□ -DH

☐ -IT

☐-SPV

□ -UN1



680

R: MARCH 2017