SHOWER M-Series Full Thermostatic Shower System GM3.123SE-LM31E0







Information

- 3/4" thermostatic valve and trim
- 3/4" 2-way diverter valve and trim (2 pieces)
- G-8226 dual-function, stainless steel showerhead, with rainfall and cascade settings, features 100 no-clog, easy-clean spray nozzles
- Flush-mounted swivel body sprays (3 pieces)
- Handshower set with wall bracket and 59" hose
- Optional extension kit
- Flow rates: rainfall \leq 1.8 max gpm, cascade \leq 1.8 max gpm, handshower \leq 1.5 max gpm, body sprays \leq 1.5 max gpm each
- ADA





Information

- 12.9 gpm @ 60 psi
- 3/4" universal inlets
- Built-in service stops
- Stacking outlet feature
- Complete serviceability from front of all units
- Supplied with protective plastic cover
- CalGreen compliant dependent on functions

Finishes







- 12.9 gpm @ 60 psi
- 3/4" universal inlets
- Built-in service stops
- Stacking outlet feature
- Complete serviceability from front of all units
- Supplied with protective plastic cover
- CalGreen compliant
 dependent on functions

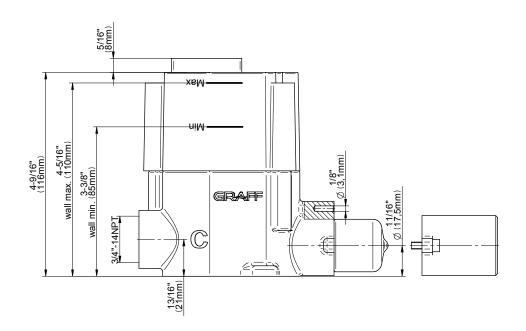
Code Compliance

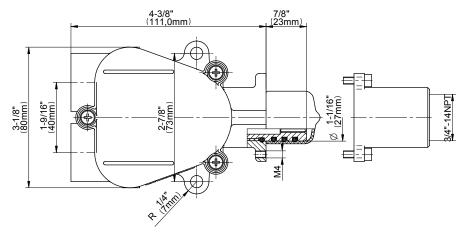
CALGreen

Warranty

• Limited lifetime warranty

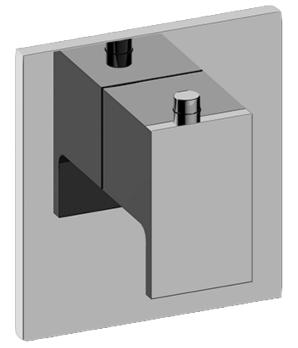
For complete warranty information go to www.graff-faucets.com/en/info/faqs





The measurements shown are for reference only. Products and specifications shown are subject to change without notice. Revised 3/2016. <u>www.graff-faucets.com</u> | phone: 800-954-4723





Information

- Single metal handle and decorative trim plateUse with G-8006 thermostatic rough valve
- ADA

Finishes





- Single metal handle and decorative trim plate
- Use with G-8006
 thermostatic rough valve

GRAFF[®]

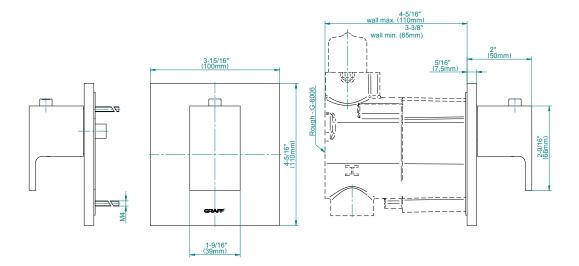
Available Finishes

- Polished Chrome G-8043-LM31E-PC-T
- Steelnox
 G-8043-LM31E-SN-T
- Architectual Black w/ Chrome Accents
 G-8043-LM31E-PC/BK-T*
 - * Special order finish- call for availability

Warranty


• Limited lifetime warranty

For complete warranty information go to https://www.graff-faucets.com/en/ info/faqs



The measurements shown are for reference only. Products and specifications shown are subject to change without notice. Revised 7/2018. <u>www.graff-designs.com</u> | phone: 800-954-4723 SHOWER Two-Way Diverter Volume Control Valve WITH Off Function and Pass-Through **G-8052**





Information

- 11.7 gpm @ 60 psi
- 3/4" universal inlets/outlets with female threads
- Operates one function at a time
- Stacking inlet and pass-through port feature
- Supplied with protective plastic cover
- CALGreen compliant depending on functions

Finishes







- 12.1 gpm @ 60 psi
- 3/4" universal inlets/outlets with female threads
- Stacking inlet and pass-through port feature
- Supplied with protective plastic cover
- CalGreen compliant dependent on functions

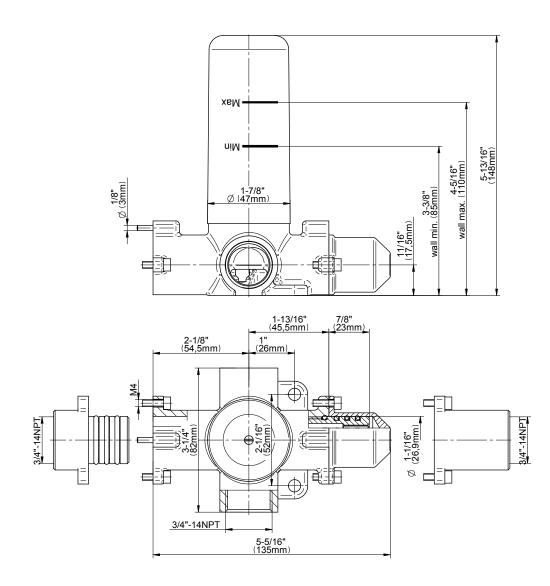
Code Compliance

CALGreen

Warranty

• Limited lifetime warranty

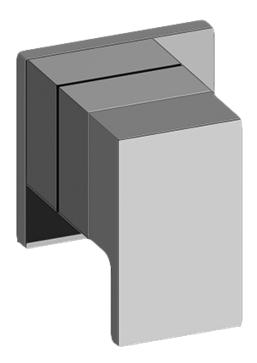
For complete warranty information go to www.graff-faucets.com/en/info/faqs



The measurements shown are for reference only. Products and specifications shown are subject to change without notice. Revised 3/2016. <u>www.graff-faucets.com</u> | phone: 800-954-4723

SHOWER Solar M-Series 2-Way Diverter Valve Trim with Handle **G-8071-LM31E1-T**





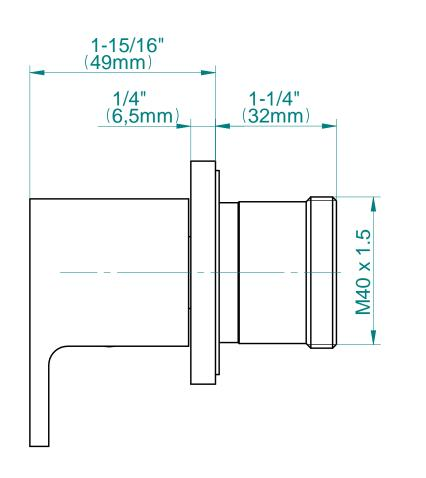
Information

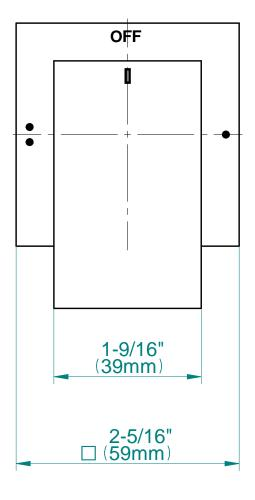
- Single metal handle and decorative trim plate
- Use with G-8052 2-Way Diverter Volume Control Valve WITH Off Function and Pass-Through
- ADA

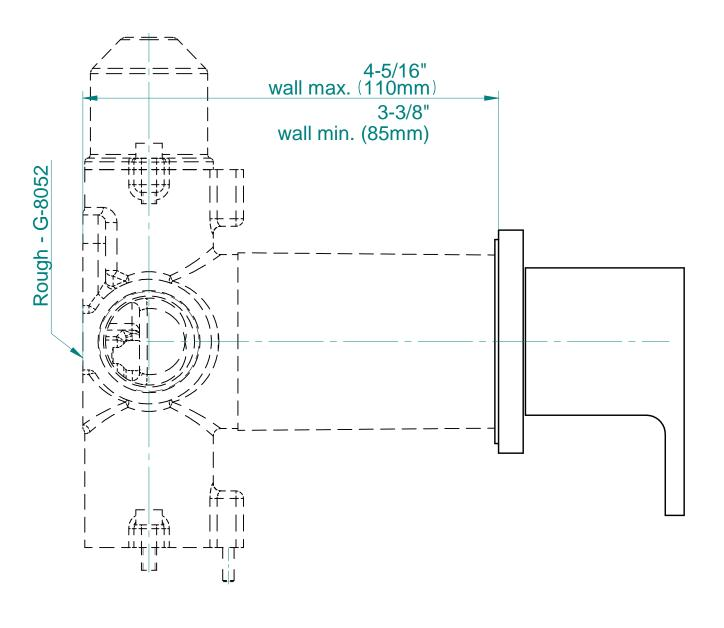
Finishes



G-8071-LM31E1-T SOLAR Series














Information

- Stainless Steel
- Wall-mounted installation
- Rainfall and cascade functions
- Functions may be used separately or simultaneously
- Rainfall flow rate $\leq 1.8 \text{ max gpm}$
- Cascade flow rate \leq 1.8 max gpm
- 100 no-clog, easy-clean rubber water nozzles
- CALGreen

Finishes







- Stainless steel
- Wall-mounted installation
- Rainfall and cascade functions
- Functions may be used separately or simultaneously
- Rainfall flow rate ≤ 1.8 max gpm
- Cascade flow rate \leq 1.8 max gpm
- 100 no-clog, easy-clean rubber water nozzles

Available Finishes

- Stainless Polished G-8226-SP
- Stainless Brushed G-8226-SB

* Special order finish- call for availability

Warranty

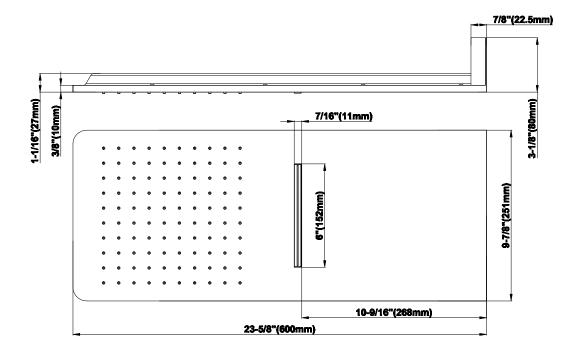
Limited lifetime warranty

For complete warranty information go to https://www.graff-faucets.com/en/info/ faqs

Code Compliance

CALGreen

For complete warranty information go to https://www.graff-faucets.com/en/info/ faqs



The measurements shown are for reference only. Products and specifications shown are subject to change without notice. Revised 1/2018
<u>www.graff-designs.com</u> | phone: 800-954-4723

SHOWER Square Flush Mount Body Spray w/ Solid Brass Swivel Head G-8497





Information

- 12 no-clog, easy-clean silicon jetsMetal ball-joint allows for 18° angle adjustment of body spray
- Brass wall escutcheon and flush-mounted trim
- 1/2" NPT female thread inlet
- Body spray flow rate $\leq 1.5 \text{ max gpm}$

Finishes





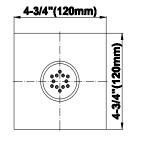


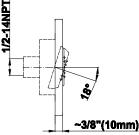
- 12 no-clog, easy-clean silicone jets
- Metal ball-joint allows for 18° angle adjustment of body spray
- Brass wall escutcheon and Flushmounted trim
- 1/2" NPT female thread inlet
- Body spray flow rate ≤ 1.5 max gpm

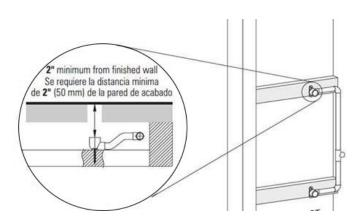
Warranty

Limited lifetime warranty

For complete warranty information go to www.graff-designs.com/en-nam/warranty







Available Finishes

- Polished Chrome
 G-8497-PC
- Polished Nickel
 G-8497-PN
- Brushed Nickel G-8497-BNi
- Matte Black*
 G-8497-MBK*
- Architectural Black*
 G-8497-BK*
- Architectural White* G-8497-WT*
- Olive Brass
 G-8497-OB
- Gunmetal* G-8497-GM*
- Steelnox G-8497-SN
- OR'osa PVD*
 G-8497-RG*
- Onyx PVD*
 G-8497-OX*
- Polished Brass PVD* G-8497-PB*
- Brushed Brass PVD*
 G-8497-BB*
- Brushed Gold* G-8497-BAU*
- Gold* G-8497-AU*
- Gunmetal Distressed* G-8497-GMD*

The measurements shown are for reference only. Products and specifications shown are subject to change without notice. Revised 4/2019
<u>www.graff-designs.com</u> | phone: 800-954-4723





Information

• Brass spiral flexible hose with conical nut

Finishes







 Brass spiral fexible hose with conical nut

Warranty

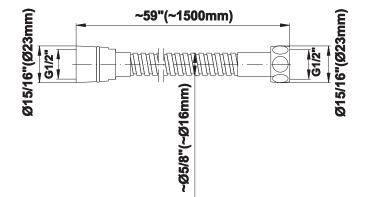
Limited lifetime warranty

For complete warranty information go to www.graff-designs.com/en-nam/warranty

Available Finishes

- Polished Chrome G-8605-PC
- Polished Nickel
 G-8605-PN
- Brushed Nickel G-8605-BNi
- Unfinished Brushed Brass* G-8605-UBB*
- Unfinished Brass*
 G-8605-UB*
- Matte Black* G-8605-MBK*
- Architectural Black*
 G-8605-BK*
- Architectural White* G-8605-WT*
- Olive Brass*
 G-8605-OB*
- Gunmetal* G-8605-GM*
- Vintage Brushed Brass* G-8605-VBB*
- Steelnox (Satin Nickel) G-8605-SN
- 24K Brushed Gold* G-8605-BAU*
- 24K Gold* G-8605-AU*
- Gunmetal Distressed* G-8605-GMD*


* Special order finish- call for availability



The measurements shown are for reference only. Products and specifications shown are subject to change without notice. Revised 7/2019
<u>www.graff-designs.com</u> | phone: 800-954-4723

SHOWER Contemporary Square Wall Bracket for Handshower **G-8632**





Information

• Solid brass construction

Finishes





Solid brass construction

Available Finishes

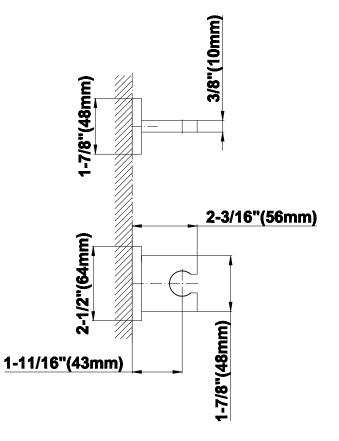
Polished Chrome
 G-8632-PC

G-8632-SN

Warranty

• Limited lifetime warranty


For complete warranty information go to http://www.graff-faucets.com/en/info/faqs



The measurements shown are for reference only. Products and specifications shown are subject to change without notice. Revised 02/2017. <u>www.graff-faucets.com</u> | phone: 800-954-4723

SHOWER Contemporary Square Wall Supply Elbow **G-8633**





Information

• 1/2" NPT female thread inlet

Finishes





• 1/2" NPT female thread inlet

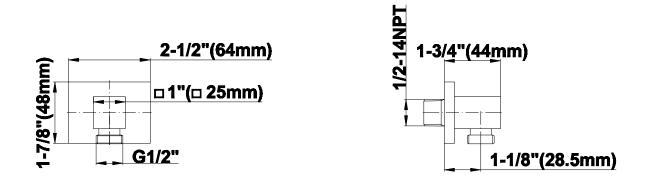
Available Finishes

- Polished Chrome
 G-8633-PC
- Steelnox[®]
 G-8633-SN
- Architectural Black w/Chrome Accents G-8633-PC/BK

Warranty

• Limited lifetime warranty

For complete warranty information go to http://www.graff-faucets.com/en/info/faqs



The measurements shown are for reference only. Products and specifications shown are subject to change without notice. Revised 02/2017. <u>www.graff-faucets.com</u> | phone: 800-954-4723 SHOWER Contemporary Rectangle Handshower **G-8654**





Information

- Smooth, all-metal handle
- Shower hose not included
- Handshower flow rate \leq 1.5 max gpm
- Includes internal backflow preventer
- CALGreen

Finishes



- Smooth, all-metal handle
- Shower hose not included
- Includes internal backflow preventer
- Handshower flow rate \leq 1.5 max gpm

Warranty

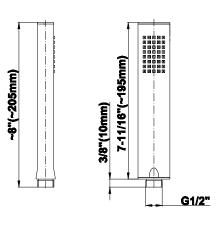
Limited lifetime warranty

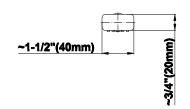
For complete warranty information go to https://www.graff-designs.com/en/info/faqs



- Polished Chrome G-8654-PC
- Polished Nickel
 G-8654-PN
- Brushed Nickel G-8654-BNi
- Matte Black*
 G-8654-MBK*
- Architectural Black* G-8654-BK*
- Architectural White*
 G-8654-WT*
- Steelnox (Satin Nickel) G-8654-SN
- Olive Bronze*
 G-8654-OB*
- Gunmetal* G-8654-GM*
- OR'osa PVD*
 G-8654-RG*
- Brushed OR'osa PVD* G-8654-BRG*
- Onyx PVD* G-8654-OX*
- Brushed Onyx PVD*
 G-8654-BOX*
- 24K Brushed Gold* G-8654-BAU*
- 24K Gold* G-8654-AU*

* Special order finish- call for availability





The measurements shown are for reference only. Products and specifications shown are subject to change without notice. Revised 11/2019
<u>www.graff-designs.com</u> | phone: 800-954-4723



