

Bathtub - Tara.

Deck-mounted tub mixer, with hand shower set for deck-mounted tub installation - polished Article number: 27 512 892-00



- 8-5/8" Projection
- · Hand shower set: Standard spray
- · Spout: Round aerated stream
- Hand shower set with anti-scale technology
- Integrated diverter
- Total height 11-3/8"
- Height to aerator/spout outlet 5-3/8"
- Spout hole diameter 1-1/4"
- Valve hole diameter 1-1/4"
- Hole diameter for hand shower set 1-1/4"
- 2-1/8" diameter flange for spout
- Hand shower set with flange Ø 2"
- Valve with flange Ø 2-1/8"
- Metal shower hose 88-5/8" with anti-twist device
- Water flow rate limited to max. 6.2 gpm
- Handshower flow rate max. 1.8 gpm
- Fittings group in compliance with DIN 4109: 1 Spout projections 10-1/4" or 11-7/8" on request through special production (x-TRA SERVICE).
- Internal backflow preventer.



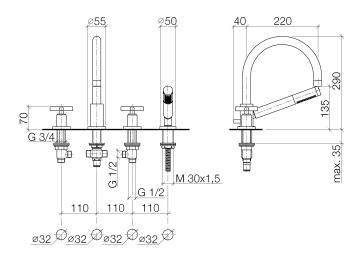
polished chrome



Bathtub - Tara.

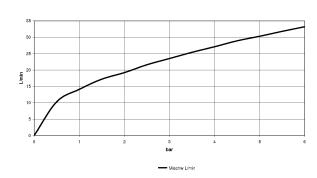
Deck-mounted tub mixer, with hand shower set for deck-mounted tub installation - polished Article number: 27 512 892-00

Dimensional drawing



All dimensions in mm / inch = mm x 0,0394

Flow rate chart





Bathtub - Tara.

Deck-mounted tub mixer, with hand shower set for deck-mounted tub installation - polished Article number: 27 512 892-00

Other surface finishes



platinum matte 27 512 892-06



platinum 27 512 892-08



white matte 27 512 892-10



Brushed Durabrass 27 512 892-28



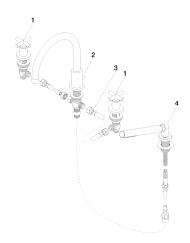
black matte 27 512 892-33



Dark Platinum matte 27 512 892-99

More custom finish options are available via special production (XTra Service). Please see our finish matrix for availability and pricing or contact a Dornbracht representative.

Spare parts list



Number	Item Number	Designation	Number of units
1	20 000 892-00	Deck valve clockwise- closing hot or cold - polished chrome	2
2	13 512 892-00	spout	1
3	12 502 970 90	Flexible supply line 1/2" x 1/2" x 15-3/4" -	1
4	27 702 979-00	Hand shower set for deck-mounted tub installation - polished chrome	1