

Submittal Sheet

Aquatic products may be specified as Lasco Bathware.

1363BFS

CUSIOMER: _					
JOB NAME: _					
PO #:					
QUOTE #:	QUANTITY:				
SHIP TO: _					
_					
PI1	MBING CONTRACTOR APPROVAL		//		
GE	NERAL CONTRACTOR APPROVAL		/ /		
	ENGINEER APPROVAL		// DATE		
	ARCHITECT APPROVAL		//		
	AKCHITECT APPROVAL		DAIE		

IMPORTANT: Showers with N0 interior threshold will have water escape onto the bathroom floor. Aquatic highly recommends you take the following precautions:

- Install only the minimum number of units without an interior threshold required for each job. If possible install Aquatic's accessible models that have a ½" interior threshold to reduce the amount of water that escapes from the shower.
- When installing units with NO interior threshold, install a <u>FLOOR DRAIN</u> to control the water that escapes onto the bathroom floor.
- Depending on your application, you may choose to install Aquatic's vinyl flexible dam or removable threshold, which helps better retain water within the shower. However, these items may not necessarily meet ADA or other code requirements. Always confirm code compliance with your local building authority.

STANDARD FEATURES

- Code compliant when fully equipped and installed according to guidelines
- · Barrier-free design
- Center drain location
- Slip resistant, textured bottom [ASTM F-462]

CONFIGURATION

☐ Fully equipped with seat Seat location ☐ LH ☐ RH Includes 1½" diameter stainless steel L-shaped grab bar; 1½" dia. X 18" vertical grab bar; white-cushioned, L-shaped fold-up seat; pressure balancing mixing valve and hand-held shower assembly, (installed opposite side of seat)

CUSTOM OPTIONS (not available if fully equipped)

	Fixture Wall	🗆 LH	🗆 RH	🗆 Back wall	
Horizontal L-shaped grab bar					
	Stainless steel (1½" dia.)	🗆 LH	🗆 RH		
	Powder-coated white (1¼" dia.)	🗆 LH	🗆 RH		
	Hand-held shower assembly with 30" slide bar and 60" hose				
	Pressure balancing mixing valve				

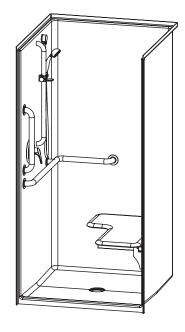
OPTIONAL ACCESSORIES (available for all models)

- 🗌 Soap dish
- 🗌 Curtain rod
- □ Shower curtain
- □ Vinyl flexible dam
- □ Removable threshold

🗌 Brass drain

- Colors:
 - Standard 🗌 White
 - Upgraded Almond Biscuit Bone
 - Other (contact customer service for custom color options)
- $\hfill\square$ Additional accessories:

For pricing of units and additional options, reference the Aquatic Price Book.





 Int. Dim.
 36 W x 36 D x 75 H

 Ext. Dim.
 38 W x 38 ¼ D x 77 ⅓ H

 Skirt Ht.
 1 ¾ skirt, ½ interior threshold

 Packaged Wt.
 182 lbs. gross

 Material
 AcrylX™ applied acrylic

 Warranty
 AcrylX™ Finished Products — Lifetime Limited (30 year commercial)

inches

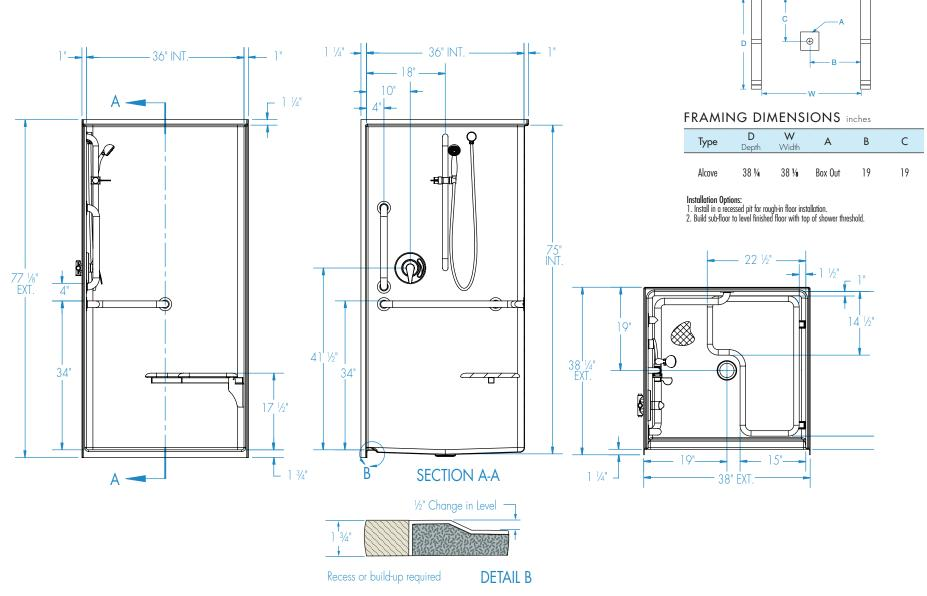
To complete your order, this document must be signed and faxed to the Aquatic Centralized Customer Service Center. **Fax (866) 544-5353 • Phone (800) 945-2726**



<u>1363BFS</u>

F

Please indicate changes needed.



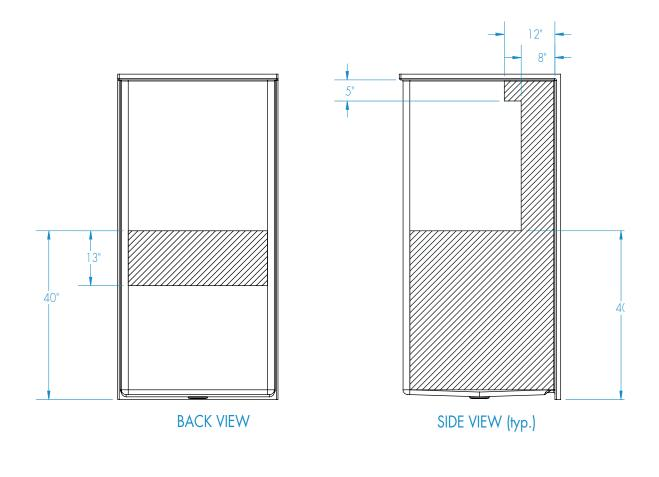
Shell tolerance: +0, – $3\!\!/\!\!8''$ All other tolerances: $\pm\,1\,''$

FAX TO THE AQUATIC CENTRALIZED CUSTOMER SERVICE CENTER (866) 544-5353



1363BFS Please indicate changes needed.

Reinforcement Locations (Standard)



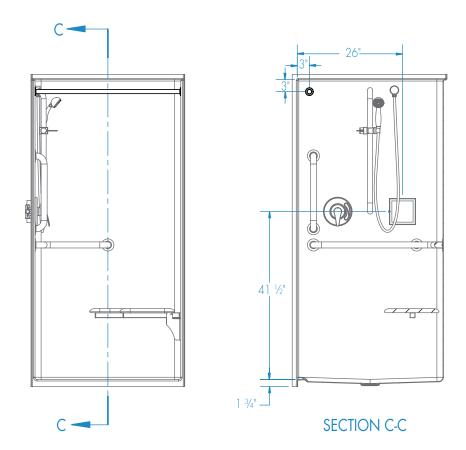


Shell tolerance: +0, - $\frac{3}{8}$ " All other tolerances: ±1"



1363BFS Please indicate changes needed.

Curtain Rod and Soap Dish Locations (Standard Valve Configuration)



Shell tolerance: +0, $-\frac{3}{8}$ " All other tolerances: ± 1 "